



, FLAT 6 - EVERSLEIGH BUCKINGHAM CLOSE, **GUILDFORD, SURREY, GU1 1TR**

SPACIOUS FLAT IN EXCESS OF TWO/THREE DOUBLE

1,200 SQFT

BEDROOMS

PURPOSE-BUILT

LIFT ACCESS

DEVELOPMENT

CLOSE TO GUILDFORD'S HIGH MOMENTS FROM STOKE PARK

RESIDENTS PARKING

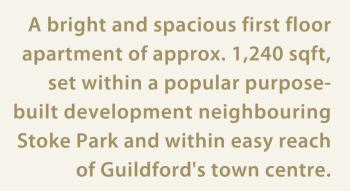
GARAGE EN-BLOCK

NO ONWARD CHAIN

EPC: D









THE PROPERTY

A bright and spacious first floor apartment, situated in a sought-after development and offering in excess of 1,200 sqft of accommodation. Buckingham Close is very conveniently situated close to Guildford's High Street and also, situated opposite Stoke Park & Gardens, Guildford's largest and most popular award-winning park with over 100 acres of open space and parkland.

Accommodation comprises: generous entrance hallway with storage/cloak cupboards; dual aspect living/dining room with feature electric fireplace; kitchen fitted with a modern range of white units and laminate work surfaces, integrated appliances to include a double oven and fridge/freezer and vinyl flooring; two/three double bedrooms; two of which have fitted wardrobes; newly fitted contemporary bathroom suite with large walk-in shower, basin with vanity units under; W.C., heated towel rail, fully tiled walls and tiled floor; separate W.C.

Ground Rent: N/A (Share of Freehold) Lease: approx. 949 years remaining

Service/Maintenance Charge: £2,900 per annum (Subject to review)











THE GROUNDS

This development sits within beautifully maintained landscaped communal gardens. A private garage is located in a block nearby. There is also a clothes drying area and recycling point.

SITUATION

Guildford is a large and historic county town offering a comprehensive range of shopping, social, recreational & educational facilities and widely considered to be a very desirable place to live. The town is situated on the River Wey, the cobbled High Street paved with granite setts and is surrounded by countryside. Guildford still retains a high street market every Friday and Saturday with monthly farmers markets usually held on the first Tuesday of each month. The town offers a great selection of restaurants, pubs, bars and cafes plus independent and national retailers amongst its attractive streets. Guildford's mainline railway station provides a service to London Waterloo in approx. 35 minutes and there is also London Road train station. The A3 & A31 provide access to the South Coast and the M25 to central London & international airports. Sporting and recreational facilities are extremely well catered for at the Surrey Sports Park and Spectrum Leisure Centre. Guildford lies at the edge of the Surrey Hills Area of Outstanding Natural Beauty, offering miles of hiking, cycling and riding country. There is an excellent choice of both state and private schools in the area serving all age groups and furthermore, the highly acclaimed University of Surrey.

GUILDFORD HIGH STREET | 0.8 miles

LONDON ROAD STATION | 0.6 miles

GUILDFORD MAINLINE STATION | 1.4 miles

LONDON WATERLOO | from approx. 35 minutes (from Guildford mainline station)

CENTRAL LONDON | 29 miles

HEATHROW AIRPORT | 21 miles

Eversleigh, Buckingham Close, Guildford, GU1

Approximate Area = 1243 sq ft / 115.4 sq m Garage = 121 sq ft / 11.2 sq m Total = 1364 sg ft / 126.6 sg m

For identification only - Not to scale

LOCAL AUTHORITY

Guildford Borough Council

COUNCIL TAX

Band: F

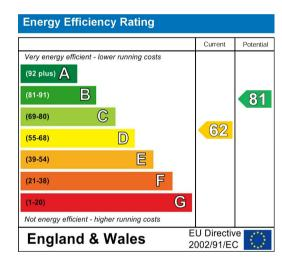
SERVICES

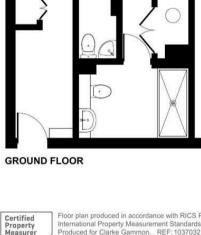
All mains services connected





22nd September 2023





Bedroom 2

12'2 (3.71)

x 9'10 (3.00)

Floor plan produced in accordance with RICS Property Measurement Standards incorporating International Property Measurement Standards (IPMS2 Residential). © nichecom 2023.

Bedroom 1

12'2 (3.71)

x 12'2 (3.71)

Study / Bedroom 3 12'11 (3.94)

x 12' (3.66)

CG GUILDFORD OFFICE

4 QUARRY STREET, GUILDFORD, SURREY, GU1 3TY T: 01483 880900 E: guildford.sales@clarkegammon.co.uk

clarkegammon.co.uk

DIRECTIONS

Kitchen

12'2 (3.71)

x 9'9 (2.97)

SAT NAV REF: (Post Code: GU1 1TR)

Living / Dining Room 28'2 (8.59) max

x 14'6 (4.42) max

AGENT'S NOTE

Whilst we endeavour to make our sales particulars accurate and reliable, we wish to inform prospective purchasers that we have not carried out a detailed survey, nor tested the services, appliances and specific fittings. If there is any point which you would like to have further clarification upon, please contact this office.



